SB60x32-RCOD-xH-LC

60 X 32 SHOWER BASE WITH LH OR RH REAR CORNER OFFSET DRAIN IMI LITECAST™

Note: Base dimensions may vary +/- 1/4"

* Also available in IMI ProCast™





Material to be crated and stacked on pallets.



COLOR & TRIM OPTIONS

Standard Color	Code
White	SW

Optional Color	Code	
Cream	SC	
lvory	SI	
Warm White	WW	





FEATURES

- Shower base size: 60" x 32"

- Curb size: 3" x 3"

- Construction: * Solid one piece

* Pre-leveled

* Rests on the subfloor

* Grout-free

* Non-porous

* Water & Leak-proof

- Resistant to: *Bacteria

* Mold and mildew

* Stains (easy to clean)

 Flange: Industrial composite (attached in our factory)

STANDARDS AND RATINGS

Typical CSI Code: 22 42 23 (Div 22)

- Complies with ANSI Z124 Test

 Complies with ASTM F 462 (Anti-slip test), Our lowest value read was 0.07, test requires 0.04

MAS Certified Green

ASTM (Fire rating)

Code compliant when fully equipped and installed according to guidelines.



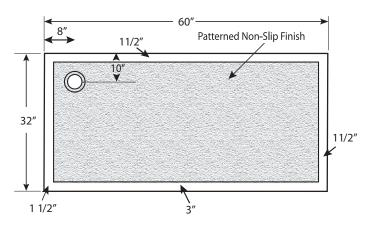




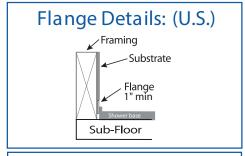
SB60x32-RCOD-xH-LC

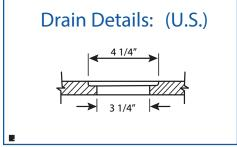
60 X 32 SHOWER BASE WITH LH OR RH REAR CORNER OFFSET DRAIN IMI LITECAST™

Top View

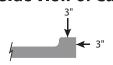








Side View of Curb



FEATURES Dimensional Tolerance $\pm \frac{1}{4}$ ". Dimensions needed for site preparation should be measured from the unit. American Bath Group assumes no responsibility for preparatory work.

Type and Model #	Material	Shower Base	Pieces
Shower Base #SB60x32-RCOD-LC	Cast Marble	Anti-Slip/Textured Finish	1

SUGGESTED DRAINS

Image Description



Solvent Weld type fitting similar to Oatey Part No. 42097



Compression type "No-Caulk" fitting similar to Oatey Part No. 42099

Drains are not sold by IMI

Rev. 02.2024